

INFORMATION ON REINSURANCE UNDER § 82, PARAGRAPH 7 OF ACT NO. 277/2009 COLL. ON INSURANCE (INSURANCE CORPORATIONS) IN COMPLIANCE WITH § 29 TO 31 OF DECREE OF CZECH NATIONAL BANK NO. 434/2009 COLL., IMPLEMENTING SOME PROVISIONS OF THE LAW ON INSURANCE (DECREE).

Status to date: 30 June 2013 (Decisive day)

Basic data about the reinsurance company

Business Name:	VIG RE zajišťovna, a.s.
Legal form:	Joint-stock company
Address:	Templová 747/5, Praha 1, PSČ 110 01
Identification number:	28445589
Date of incorporation:	18 August 2008
Last date of registration of changes in the	25 January 2013 - appointment of Ing. Vladimír
commercial register (including purpose):	Mráz to the Supervisory Board
The amount of capital registered in the	2 500 000 000,- CZK
Commercial Register:	2 300 000 000,- CZK
The amount of paid-up capital:	100 %
Type, form, and the number of issued shares:	25 000 ordinary shares in dematerialized form with a nominal value of 100 000, - CZK

Data on members of the Supervisory Board

Dr. Franz Kosyna - Chairman of the Supervisory Board

Dr. Kosyna joined Wiener Städtische Versicherung AG, Vienna Insurance Group in 1983. He is also a member of the Supervisory Board of Česká podnikatelská pojišťovna, a.s., Vienna Insurance Group, and Chairman and CEO of Donau Versicherung AG, Vienna Insurance Group and from 1st October, 2009 he is a representative member of the Board in Wiener Städtische Versicherung AG, Vienna Insurance Group.

Date of function: 17 October 2011 The total amount of loans: 0 The total amount of guarantees: 0



Mag. Peter Höfinger - Vice-Chairman of the Supervisory Board

In 2007, Mag. Peter Höfinger was appointed as a member of the Management Board of Wiener Städtische Versicherung AG, Vienna Insurance Group. Before that, he was Member of the Managing Board of Donau Versicherung AG, Vienna Insurance Group.

Date of function: 18 August 2009 The total amount of loans: 0 The total amount of guarantees: 0

Ing. Vladimír Mráz - Member of the Supervisory Board

Date of function: 25 January 2013 The total amount of loans: 0 The total amount of guarantees: 0

Dr. Wolfgang Eilers - Member of the Supervisory Board

Dr. Wolfgang Eilers was since 1990 a Member of the Board of Management of Hamburger Internationale Rückversicherung AG (HIR) and since 2004 he became a Chairman of the Board. By today, he is a Chief Executive officer of Chiltington Internationale Group and Director of some subsidiaries. He is also a member of the Supervisory Board of agens Consulting GmbH Co. KGaA and agent Management GmbH, Ellerau, President of the Conseil d'Administration of Pavant International Re, Paris, and a Chairman of the Supervisory Board of Komrowski Group, Hamburg.

Date of function: 18 August 2009 The total amount of loans: 0 The total amount of guarantees: 0

Mag. Roland Gröll - Member of the Supervisory Board

Education: College of Business Administration Areas of responsibility: Finance and Accounting

he joined the Vienna Insurance Group in 1994 and is currently head of finance and accounting.

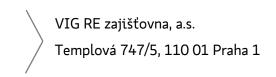
Date of function: 27 April 2011 The total amount of loans: 0 The total amount of guarantees: 0

Ing. Juraj Lelkes - Member of the Supervisory Board

Ing. Lelkes is a Chairman of the Board of Directors and CEO in Kooperativa poisťovňa, a.s. Vienna Insurance Group, in the Slovak Republic. He has served in leadership positions since its inception in 1990. During his many years of work, he held key management positions in the field of economy and trade. In 1998 he became a member of the Board of Directors and since May 2003 became a Chairman and Chief Executive Officer in Kooperativa poisťovňa, a.s. Vienna Insurance Group.

Date of function: 18 August 2009 The total amount of loans: 0 The total amount of guarantees: 0





Data on members of the Board of Directors

Dkfm. Karl Fink – Chairman of the Board

Between 1979 and 1987 he was a Chairman of the Board of Directors of Interrisk – Internationale Versicherungs Aktiengesellschaft. In 1987 he became a member of the Board of Directors of Wiener Städtische Allgemeine Versicherungs AG and in July 2004 Deputy Managing Director. In October 2007 he was appointed as a Managing Director of Wiener Städtische Versicherung AG, Vienna Insurance Group. Dkfm. Karl Fink's active career as a member of the Management Board of Wiener Städtische Versicherung AG, Vienna Insurance Group came to an end on 30th September, 2009.

Date of function: 4 October 2011 The total amount of loans: 0 The total amount of guarantees: 0

Mag. Dušan Bogdanović - Member of the Board

Since 2001, Mag. Bogdanović worked as an IT manager in insurance company Osiguranje Europe in Belgrade. In 2002, he joined the Wiener Städtische Versicherung AG, Vienna Insurance Group as a member of the founding team Wiener Städtische Osiguranje a.d.o., in which he worked in Belgrade until 2007. Mag. Bogdanović was also a representative of Vienna Insurance Group in Russia, deputy of the CEO and a member of the Board of Directors in insurance company MSK-Life in Moscow.

Date of function: 1 October 2009 The total amount of loans: 0 The total amount of guarantees: 0

Dkfm. Johannes Martin Hartmann - Member of the Board

Date of function: 1 October 2012 The total amount of loans: 0 The total amount of guarantees: 0

Mag. Claudia Stránský - Member of the Board

Mag. Stránský cooperated with insurance company Wiener Städtische Versicherung AG, Vienna Insurance Group since 1986. Since 1998, she worked as a country manager in the same insurance company and in 2007 she became an Advisor to the Board of Kooperativa, pojišťovna, a.s., Vienna Insurance Group. Mag. Stránský is also a member of the Supervisory Board of Kniazha z.a.t., VIG, Ukraine

Date of function: 6 October 2008 The total amount of loans: 0 The total amount of guarantees: 0



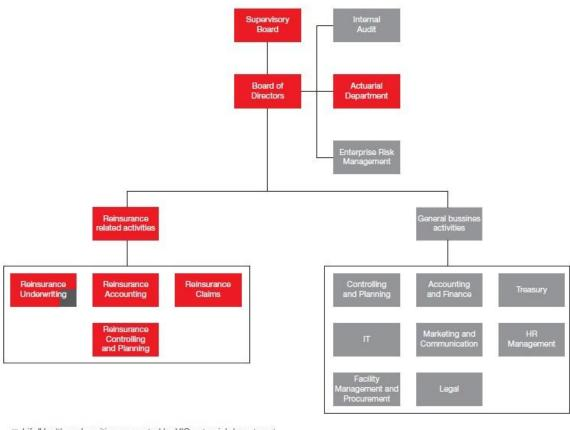
Organizational structure of the reinsurance

The Company has not established any branch office.

As of the reporting date the number of employees is 19.

The Company secures the majority of its activities beyond the performance of the major reinsurance activity in the form of outsourcing, securing the non reinsurance-related back office by using resources from VIG.

Organizational structure of the Company:



- Life/Health underwriting supported by VIG actuarial department
- outsourced to VIG



Information on Shareholders of the Company

Business Name	Legal form	Address	Share capital	Share of voting rights
VIENNA INSURANCE GROUP AG Wiener Versicherung Gruppe	joint-stock company	Schottenring 30 1010 Wien	70 %	70%
Donau Versicherung AG Vienna Insurance Group	joint-stock company	Schottenring 15 1010 Wien	10 %	10%
Kooperativa pojišťovna, a.s., Vienna Insurance Group	joint-stock company	Pobřežní 665/21 186 00 Praha 8	10 %	10%
Kooperativa poisťovňa, a.s. Vienna Insurance Group	joint-stock company	Štefanovičova 4, 816 23 Bratislava	10%	10%

Up to the above stated date, the Company does not have any liabilities or receivables to the shareholders. The Company also up to that date has no assets in securities issued by shareholders and no obligations of these securities. The Company did not issue any guarantee for the shareholders and did not accept any guarantees from the shareholders.

Details of group structure

Persons forming the holding

1. Controlled Entity

VIG RE zajišťovna, a.s.

located at Templová 747/5, 110 01 Praha 1

IR: 28445589, registered in the Commercial Register kept by Municipal Court in Prague, section B, insert 14560

The Czech National Bank granted VIG RE zajišťovna, a.s. a license to carry out reinsurance activities, valid from 8 August 2008. This made VIG RE zajišťovna, a.s. the first reinsurance company with a Czech license and in the beginning of September 2008 the Company commenced its business activities in Prague.

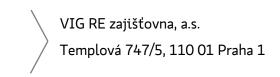
VIG Re focuses on reinsurance activities on the CEE market, provides services in property and casualty, life and health, and also offers facultative reinsurance

Scope of business is specified in the company's Articles of Association and Trade Register.

2. Controlling Person

VIENNA INSURANCE GROUP AG Wiener Versicherung Gruppe located at Schottenring 30, Wien 1010, Republik Österreich, registered in the Commercial Register kept by the Commercial Court Vienna, FN Section, File 75 687 F.





VIENNA INSURANCE GROUP AG Wiener Versicherung Gruppe is a joint stock company, which runs the insurance business. Vienna Insurance Group owns shares of VIG RE zajišťovna, a.s., the total nominal value is 70% of the capital and represents 70% of the voting rights.

3. Related Entities

List of subsidiaries of the VIENNA INSURANCE GROUP AG Wiener Versicherung Gruppe and VIG RE zajišťovna, a.s., according to the share capital are set out in the Report on Related Parties which is published in the Annual Report of VIG RE zajišťovna a.s.

Ownership Structure of VIG RE zajišťovna, a.s.:

Company	Country of origin	Capital share	Share of voting rights
VIG RE zajišťovna, a.s. *MuVi Re S.A.	Czech Republic Luxemburg	Mother company 100.00%	Mother company 100.00%
**Wiener Re Akcionarsko Društvo za Reosiguranje	Srbsko	99.3%	99.3%

^{*} As of June 30, 2013, VIG RE zajišťovna, a.s. has a obligation to MuVi Re of € 3 904,92

Information on the activities of Reinsurance Company

▶ Reinsurance activity under § 7 paragraph 3 of Act No. 363/1999 Coll. Insurance and amending certain related Acts, as amended (the Insurance Act), within all branches of life insurance listed in Appendix 1 of the Insurance, Part A and all non-life insurance listed in Schedule 1 of the Insurance Act, Part B.

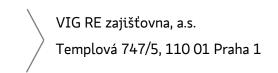
Activities related to reinsurance activities under § 7 paragraph 3 of the Law on Insurance in conjunction with § 3, paragraph 4 and § 2, paragraph 1. h) of the Insurance Act:

- investigation of reinsurance events;
- mediation activities undertaken in connection with reinsurance activities;
- consulting services related to reinsurance;
- educational activities for reinsurance intermediaries and independent assessors of reinsurance events.

Reinsurance activities referred to the decisive date are of actual exercise. Performance of these activities was not limited or suspended by the Czech National Bank.

^{**}As of June 30, 2013, VIG RE zajišťovna, a.s. has a receivable to Wiener Re of € 864 720,74





Balance Sheet: The report is Annex 1 of this document.

Profit and Loss Account: The report is Annex 2 of this document.

Reinsurance ratios as at 30 June 2013

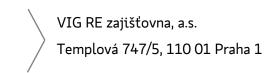
Return on average assets (ROAA)	100% * Profit or loss for the period / Total Assets	2,5%
Return on average equity (ROAE)	100% * Profit or loss for the period / Equity	14,5%
Combined ratio in non-life insurance	100% * (cost of claims, including changes in reserves for claims, net of reinsurance + Net operating expenses) / earned premiums, net of reinsurance	95,2%

Solvency*	Life	NonLife	Total
Available solvency margin			115,10
Required solvency margin	24,29	43,72	68,00
Guarantee fund	4,77	4,77	9,55
The ratio of the actual and required solvency margin			169%
The ratio of the GF and the sum of items according to § 18			8%

The adjusted solvency margin (+ calculation)	
Related reinsurance 1	MuVi Re, S.A.
Related reinsurance 2	Wiener RE
The available solvency margin of reinsurance holding	125,82
Proportional share of the insurance holding company in the capital of a	
related reinsurance 1	1
Proportional share of the insurance holding company in the capital of a	
related reinsurance 2	1
Available solvency margin of related reinsurance 1	4,02
Available solvency margin of related reinsurance 2	6,57
The book value of the share of a related reinsurance 1	4,00
The book value of the share of a related reinsurance 2	6,72
Required solvency margin for reinsurance holding	68,00
Required solvency margin for a related reinsurance 1	3,20
Required solvency margin for a related reinsurance 2	4,50
The adjusted solvency margin	49,98

^{*} In mil. EUR





Real and nominal (notional) value of the derivatives as derivatives collectively agreed to the provision and agreed collectively as derivatives for trading or speculation:

EUR	Fair value	Nominal value
Derivatives agreed to ensure	0	0
Negotiated derivatives for trading or speculation	0	0

Attachments:

Annex 1 – BALANCE SHEET

Annex 2 – INCOME STATEMENT

In Prague on 5 August 2013

ASSETS Notes	30.6.2013
In EUR '000	
Intangible assets	1 118
Property, plant and equipment	249
Investment in subsidiary Financial investments	15 720 500 952
Financial assets held to maturity	197 46
Financial assets available for sale	38 40 ⁻
Loans	1 600
Deposits due from cedants	263 48
Receivables	50 97
Ceded share of reinsurance liabilities	209 068
Current tax assets	869
Other assets	912
Deferred acquisition costs	3 507
Deferred acquisition costs Cash and cash equivalents	3 507 10 321
Cash and cash equivalents	10 321
Cash and cash equivalents Total ASSETS	10 321
Cash and cash equivalents	10 321
Cash and cash equivalents Total ASSETS EQUITY AND LIABILITIES	10 321 793 695
Cash and cash equivalents Total ASSETS EQUITY AND LIABILITIES	10 321
Cash and cash equivalents Total ASSETS EQUITY AND LIABILITIES Shareholders' equity	10 32 ²
Cash and cash equivalents Total ASSETS EQUITY AND LIABILITIES Shareholders' equity Share capital	92 83: 4 29:
Cash and cash equivalents Total ASSETS EQUITY AND LIABILITIES Shareholders' equity Share capital Other components of equity Retained earnings	92 83: 4 29:
Cash and cash equivalents Total ASSETS EQUITY AND LIABILITIES Shareholders' equity Share capital Other components of equity Retained earnings Total EQUITY	10 32 ² 793 699 92 833 4 293 19 61 116 733
Cash and cash equivalents Total ASSETS EQUITY AND LIABILITIES Shareholders' equity Share capital Other components of equity Retained earnings Total EQUITY	10 32 ² 793 699 92 833 4 293 19 61 ² 116 733
Cash and cash equivalents Total ASSETS EQUITY AND LIABILITIES Shareholders' equity Share capital Other components of equity Retained earnings Total EQUITY Reinsurance liabilities	10 32 793 699 92 833 4 299 19 61 116 73 630 21
Cash and cash equivalents Total ASSETS EQUITY AND LIABILITIES Shareholders' equity Share capital Other components of equity Retained earnings Total EQUITY Reinsurance liabilities Unearned premiums	10 32 ² 793 699
Cash and cash equivalents Total ASSETS EQUITY AND LIABILITIES Shareholders' equity Share capital Other components of equity Retained earnings Total EQUITY Reinsurance liabilities Unearned premiums Outstanding claims	10 32 ⁻ 793 699 92 83; 4 299 19 61 ⁻ 116 73; 630 210 25 376 348 889
Total ASSETS EQUITY AND LIABILITIES Shareholders' equity Share capital Other components of equity Retained earnings Total EQUITY Reinsurance liabilities Unearned premiums Outstanding claims Life reinsurance provision Other	10 32 793 699 92 833 4 299 19 61 116 73 630 210 25 370 348 888
Total ASSETS EQUITY AND LIABILITIES Shareholders' equity Share capital Other components of equity Retained earnings Total EQUITY Reinsurance liabilities Unearned premiums Outstanding claims Life reinsurance provision Other Liabilities	10 32 ⁻ 793 699 92 83: 4 299 19 61 ⁻ 116 73: 630 210 25 370 348 88: 159 17: 96 780
Cash and cash equivalents Total ASSETS EQUITY AND LIABILITIES Shareholders' equity Share capital Other components of equity Retained earnings Total EQUITY Reinsurance liabilities Unearned premiums Outstanding claims Life reinsurance provision	10 32 ² 793 699 92 833 4 293 19 61 ² 116 733 630 216 25 376
Cash and cash equivalents Total ASSETS EQUITY AND LIABILITIES Shareholders' equity Share capital Other components of equity Retained earnings Total EQUITY Reinsurance liabilities Unearned premiums Outstanding claims Life reinsurance provision Other Liabilities Deferred tax liabilities	10 32 793 69 92 83 4 29 19 61 116 73 630 21 25 37 348 88 159 17

Income Statement	Notes	30.6.2013
in EUR '000		
Premiums		
Premiums written – Gross		211 785
Premiums written – Ceded		71 931
Premiums written - Retention		
Change due to provision for premiums – Gross Change due to provision for premiums – Ceded		9 020
Change due to provision for premiums – Ceded		2 209
Net earned premiums		133 043
Investment Result		
Investment and interest income		7.004
Investment and interest expenses		623
Total investment result		7 281
Other income		602
Claims and insurance benefits		
Expenses for claims and insurance benefits – Gross		87 344
Expenses for claims and insurance benefits – Gross Expenses for claims and insurance benefits – Ceded		5 570
Claims and insurance benefits – retention		
Change in claims and other reinsurance liabilities – Gross		151 643
Change in claims and other reinsurance liabilities – Ceded		130 445
Claims and insurance benefits – retention Change in claims and other reinsurance liabilities – Gross Change in claims and other reinsurance liabilities – Ceded Total expenses for claims and insurance benefits		102 972
Acquisition expenses Commission expenses		
Commission expenses		34 721
Other acquisition expenses		406
Other acquisition expenses Change in deferred acquisition expenses		-754
Commission income from retrocessionaries		
Total acquisition expenses		28 531
Other operating expenses		1 018
Other expenses		2
Profit before taxes		8 403
Tax expense		1 594
Profit for the period		6 809