

INFORMATION ON REINSURANCE UNDER § 82, PARAGRAPH 7 OF ACT NO. 277/2009 COLL. ON INSURANCE (INSURANCE CORPORATIONS) IN COMPLIANCE WITH § 29 TO 31 OF DECREE OF CZECH NATIONAL BANK NO. 434/2009 COLL., IMPLEMENTING SOME PROVISIONS OF THE LAW ON INSURANCE (DECREE).

Status to date: 30. 9. 2010 (Decisive day)

# Basic data about the reinsurance company

Business Name:	VIG RE zajišťovna, a.s.
Legal form:	Joint-stock company
Address:	Praha 1, Klimentská 1216/46, PSČ 110 02
Identification number:	28445589
Date of incorporation:	18 <sup>th</sup> August 2008
Last date of registration of changes in the commercial register (including purpose):	8 <sup>th</sup> December, 2009 (change in function of Mag. Peter Höfinger and Dkfm. Karl Fink in the Supervisory Board)
The amount of capital registered in the Commercial Register:	2 500 000 000,- CZK
The amount of paid-up capital:	100 %
Type, form, and the number of issued shares:	25 000 ordinary shares in dematerialized form with a nominal value of 100 000, - CZK

## Data on members of the Supervisory Board

## **<u>Dkfm. Karl Fink</u>** - Chairman of the Supervisory Board

Between 1979 and 1987 he was a Chairman of the Management Board of Interrisk – Internationale Versicherungs Aktiengesellschaft. In 1987 he became a member of the Management Board of Wiener Städtische Allgemeine Versicherungs AG and in July 2004 Deputy Managing Director. In October 2007 he was appointed as a Managing Director of Wiener Städtische Versicherung AG, Vienna Insurance Group. Dkmf. Karl Fink's active career as a member of the Management Board of Wiener Städtische Versicherung AG, Vienna Insurance Group came to an end on 30<sup>th</sup> September, 2009.

Date of function: 18<sup>th</sup> August, 2009 The total amount of loans: 0 The total amount of guarantees: 0



## Mag. Peter Höfinger - Vice-Chairman of the Supervisory Board

In 2007, Mag. Peter Höfinger was appointed as a member of the Management Board of Wiener Städtische Versicherung AG, Vienna Insurance Group. Before that, he was Member of the Managing Board of Donau Versicherung AG, Vienna Insurance Group.

Date of function: 18th August, 2009

The total amount of loans: 0
The total amount of guarantees: 0

## Dr. Franz Kosyna - Member of the Supervisory Board

Dr. Kosyna joined Wiener Städtische Versicherung AG, Vienna Insurance Group in 1983. He is also a member of the Supervisory Board of Česká podnikatelská pojišťovna, a.s., Vienna Insurance Group, and Chairman and CEO of Donau Versicherung AG, Vienna Insurance Group and from 1<sup>st</sup> October, 2009 he is a representative member of the Board in Wiener Städtische Versicherung AG, Vienna Insurance Group.

Date of function: 18th August, 2009

The total amount of loans: 0
The total amount of guarantees: 0

## **Ing. Juraj Lelkes** - Member of the Supervisory Board

Ing. Lelkeš is a Chairman of the Board and CEO in Kooperativa poisťovňa, a.s. Vienna Insurance Group, in the Slovak Republic. He has served in leadership positions since its inception in 1990. During his many years of work, he held key management positions in the field of economy and trade. In 1998 he became a member of the Board and since May 2003 became a Chairman and Chief Executive Officer in Kooperativa poisťovňa, a.s. Vienna Insurance Group.

Date of function: 18<sup>th</sup> August, 2009

The total amount of loans: 0
The total amount of guarantees: 0

### **<u>Dr. Wolfgang Eilers</u>** - Member of the Supervisory Board

Dr. Wolfgang Eilers was since 1990 a Member of the Board of Management of Hamburger Internationale Rückversicherung AG (HIR) and since 2004 he became a Chairman of the Board. By today, he is a Chief Executive officer of Chiltington Internationale Group and Director of some subsidiaries. He is also a member of the Supervisory Board of agens Consulting GmbH Co. KGaA and agent Management GmbH, Ellerau, President of the Conseil d'Administration of Pavant International Re, Paris, and a Chairman of the Supervisory Board of Komrowski Group, Hamburg.

Date of function: 18<sup>th</sup> August, 2009 The total amount of loans: 0

The total amount of guarantees: 0

## Dr. Rudolf Ertl - Member of the Supervisory Board

Dr. Rudolf Ertl has been a member of the Board of Wiener Städtische Versicherung AG, Vienna Insurance Group since 2001. He joined the company in 1972. Since 1990, he is a member of the Supervisory Board of Donau Versicherung AG, Vienna Insurance Group. In 1999 he was appointed to the extended Executive Committee of the Wiener Städtische Versicherung AG, Vienna Insurance Group. Dr. Rudolf Ertl is also a chairman of the supervisory board of Wiener Städtische Osiguranje a.d.o. in Belgrade, TU Compensa S.A., Vienna Insurance Group (life and non-life), VIG Polska ps. Z.o.o., and Vice Chairman of the Companies TU InterRisk S.A. Vienna Insurance Group and Wüstenrot Versicherung.

Date of function: 18<sup>th</sup> August, 2009

The total amount of loans: 0
The total amount of guarantees: 0



## Data on members of the Board of Directors

#### **<u>Dr. Peter Hagen</u>** – Chairman of the Board

Dr. Peter Hagen joined Wiener Städtische Versicherung AG, Vienna Insurance Group in 1989 and was elected to the Management Board effective from July 1<sup>st</sup>, 2004. Between January 1998 and December 2002, he headed the International Division & the Reinsurance Department and at the same time being the Board Member in Vienna Insurance Group's Czech and Slovak subsidiaries. From November 2007 until December 2009, Dr. Peter Hagen was also Deputy General Manager and Member of the Managing Board of Kooperativa pojišt'ovna, a.s., Vienna Insurance Group in the Czech Republic. Since 2008 he is General Manager of VIG RE zajišťovna, a.s. In October 2009, Dr. Hagen was appointed as a "Deputy General Manager" of Vienna Insurance Group.

Date of function: 18th August, 2009

The total amount of loans: 0
The total amount of guarantees: 0

## Mag. Dušan Bogdanović - Member of the Board

Since 2001, Mag. Bogdanović worked as an IT manager in insurance company Osiguranje Europe in Belgrade. In 2002, he joined the Wiener Städtische Versicherung AG, Vienna Insurance Group as a member of the founding team Wiener Städtische Osiguranje a.d.o., in which he worked in Belgrade until 2007. Mag. Bogdanović was also a representative of Vienna Insurance Group in Russia, deputy of the CEO and a member of the Board in insurance company MSK-Life in Moscow.

Date of function: 1<sup>st</sup> October, 2009 The total amount of loans: 0 The total amount of guarantees: 0

## Mag. Claudia Stránský - Member of the Board

Mag. Stránský cooperated with insurance company Wiener Städtische Versicherung AG, Vienna Insurance Group since 1986. Since 1998, she worked as a country manager in the same insurance company and in 2007 she became an Advisor to the Board of Kooperativa, pojišťovna, a.s., Vienna Insurance Group. Mag. Stránský is also a member of the Supervisory Board of Kniazha z.a.t., VIG, Ukraine.

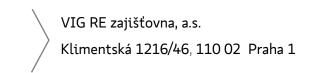
Date of function: 6<sup>th</sup> October, 2008 The total amount of loans: 0 The total amount of guarantees: 0

### Dipl. Vw. Denis Pehar - Member of the Board

In 2003-2006 Mr. Pehar worked for Swiss Re Germany AG in Munich and since 2006 was employed at Mapfre Re Compania de Reaseguro SA in branch office in Munich as the Underwriter for Germany and Austria.

Date of function: 1st January, 2009 The total amount of loans: 0 The total amount of guarantees: 0





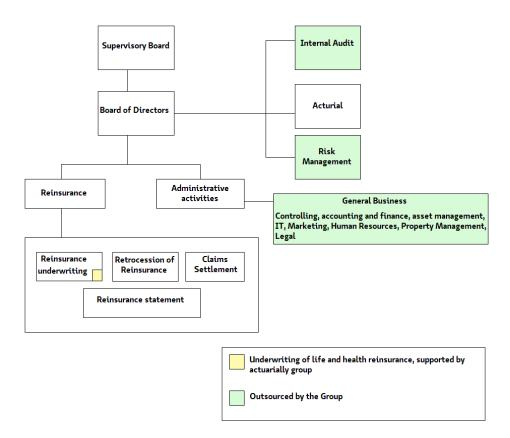
# Organizational structure of the reinsurance

Reinsurance has not established any branch.

Up to the above date is the average number of employees 11.

In order to optimize operating costs within the company, VIG provides most of the activities outside of the main course of business through outsourcing (i.e. the exclusion of activities) by other companies of the VIG Group.

## Organizational structure of the reinsurance:





## Information on Shareholders of Reinsurance

Business Name	Legal form	Address	Share capital	Share of voting rights
VIENNA INSURANCE GROUP AG Wiener Versicherung Gruppe	joint-stock company	Schottenring 30 1010 Wien	70 %	70%
Donau Versicherung AG Vienna Insurance Group	joint-stock company	Schottenring 15 1010 Wien	10 %	10%
Kooperativa pojišťovna, a.s., Vienna Insurance Group	joint-stock company	Templová 747, 110 01 Praha 1	10 %	10%
Kooperativa poisťovňa, a.s. Vienna Insurance Group	joint-stock company	Štefanovičova 4, 816 23 Bratislava	10%	10%

Up to the above stated date, Reinsurance Company does not have any liabilities or receivables to the shareholders. Reinsurance Company also up to that date has no assets in securities issued by shareholders and no obligations of these securities. Reinsurance Company did not issue any guarantee for the shareholders and did not accept any guarantees from the shareholders.

## Details of group structure

## Persons forming the holding

## 1. Controlled Entity

VIG RE zajišťovna, a.s.

located at Prague 1, Klimentská 1216-1246, Postal Code 110 02

IR: 28445589, registered in the Commercial Register kept by Municipal Court in Prague, section B, insert 14560

VIG RE focuses on reinsurance activities in VIG Group. Furthermore, it begins to develop the activities outside the Group. VIG RE provides as well facultative reinsurance of property and technical risks for the insurers of VIG Group.

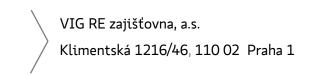
The main markets where the company operates as a reinsurer are now mainly the Czech Republic, Slovak Republic, Austria and Germany, but also other countries of Central and Eastern Europe.

Scope of business is specified in the company's Articles of Association and Trade Register.

### 2. Controlling Person

VIENNA INSURANCE GROUP AG **Wiener Versicherung Gruppe** located at Schottenring 30, Wien 1010, Republik Österreich, registered in the Commercial Register kept by the Commercial Court Vienna, FN Section, File 75 687 F.





VIENNA INSURANCE GROUP AG **Wiener Versicherung Gruppe** is a joint stock company, which runs the insurance business. Vienna Insurance Group owns shares of VIG RE zajišťovna, a.s., the total nominal value is 70% of the capital and represents 70% of the voting rights.

#### 3. Related Entities

List of subsidiaries of the VIENNA INSURANCE GROUP AG **Wiener Versicherung Gruppe** and VIG RE zajišťovna, a.s., according to the share capital are set out in the Annual Report of VIG RE zajišťovna a.s.

For a complete list, click: here

Ownership Structure of VIG RE zajišťovna, a.s.:

Company	Country of origin	Capital share	Share of voting rights
VIG RE zajišťovna, a.s. *MuVi Re S.A.	Czech Republic Luxemburg	Mother company 100.00%	Mother company 100.00%
**Wiener Re Akcionarsko Društvo za Reosiguranje	Srbsko	99,2%	99,2%

<sup>\*</sup> As at September 30, 2010 VIG RE zajišťovna, a.s. has a receivable to MuVi Re of € 89 139.

## Information on the activities of Reinsurance Company

▶ Reinsurance activity under § 7 paragraph 3 of Act No. 363/1999 Coll. Insurance and amending certain related Acts, as amended (the Insurance Act), within all branches of life insurance listed in Appendix 1 of the Insurance, Part A and all non-life insurance listed in Schedule 1 of the Insurance Act, Part B.

Activities related to reinsurance activities under § 7 paragraph 3 of the Law on Insurance in conjunction with § 3, paragraph 4 and § 2, paragraph 1. h) of the Insurance Act:

- investigation of reinsurance events;
- mediation activities undertaken in connection with reinsurance activities;
- consulting services related to reinsurance;
- educational activities for reinsurance intermediaries and independent assessors of reinsurance events.

Reinsurance activities referred to the decisive date are of actual exercise. Performance of these activities was not limited or suspended by the Czech National Bank.

<sup>\*\*</sup> As at September 30, 2010 VIG RE zajišťovna, a.s. has a receivable to Wiener Re of € 196 470.



**Balance Sheet:** The report is Annex 1 of this document.

**Profit and Loss Account:** The report is Annex 2 of this document.

# Reinsurance ratios as at 30<sup>th</sup> September 2010

Return on average assets (ROAA)	100% * Profit or loss for the period / Total Assets	3,7%
Return on average equity (ROAE)	100% * Profit or loss for the period / Equity	17,0%
Combined ratio in non-life insurance	100% * (cost of claims, including changes in reserves for claims, net of reinsurance + Net operating expenses) / earned premiums, net of	92,0%

Solvency	*Non-life insurance
Available solvency margin	2 801,27
Required solvency margin	667, 47
Guarantee fund	90,00
The ratio of the actual and required solvency margin	420%
The ratio of the GF and the sum of items according to § 18	3%

The adjusted solvency margin (+ calculation)	
Related reinsurance	MuVi Re, S.A.
The available solvency margin of reinsurance holding Proportional share of the insurance holding company in the capital of a	2 801,27
related reinsurance Available solvency margin of related reinsurance	105,86
The book value of the share of a related reinsurance	105,86
Required solvency margin for reinsurance holding	84,69
Required solvency margin for a related reinsurance	667,476
The adjusted solvency margin	2 049,12

<sup>\*</sup> In millions of CZK

Real and nominal (notional) value of the derivatives as derivatives collectively agreed to the provision and agreed collectively as derivatives for trading or speculation:

In thousands of EUR	Fair value	Nominal value
Derivatives agreed to ensure	-431	17 838
Negotiated derivatives for trading or speculation	0	0



## Attachments:

Annex 1 - Balance Sheet

Annex 2 - Profit and Loss Account

In Prague on 30th of September 2010

## NON-CONSOLIDATED BALANCE SHEET AS AT 30TH SEPTEMBER 2010

ASSETS	Notes	30.9.2010
In EUR '000		
Intangible assets		1 295
Property, plant and equipment		141
Investment in subsidiary		10 012
Financial investments		383 726
Financial assets held to maturity		138 416
Financial assets available for sale		19 385
Loans - Term deposits		3 836
Deposits due from cedants		222 088
Receivables		30 196
Ceded share of reinsurance liabilities		140 535
Other assets		1
Deferred acquisition costs		1 619
Cash and cash equivalents		308
Total ASSETS		567 834
EQUITY AND LIABILITIES		
Shareholders' equity		101 958
Shareholders' equity  Share capital		
Shareholders' equity  Share capital  Other components of equity		818
Shareholders' equity  Share capital  Other components of equity  Retained earnings		818 9 015
Shareholders' equity  Share capital  Other components of equity  Retained earnings  Total EQUITY		9 015 111 791
Shareholders' equity  Share capital  Other components of equity  Retained earnings  Total EQUITY		9 015 111 791 414 298
Shareholders' equity  Share capital  Other components of equity  Retained earnings  Total EQUITY  Reinsurance liabilities  Unearned premiums		9 015 111 791 414 298
Shareholders' equity  Share capital  Other components of equity  Retained earnings  Total EQUITY  Reinsurance liabilities  Unearned premiums		9 015 111 791 414 298 15 573
Shareholders' equity  Share capital  Other components of equity  Retained earnings  Total EQUITY  Reinsurance liabilities  Unearned premiums		9 015 111 791 414 298 15 573
Share capital Other components of equity Retained earnings Total EQUITY Reinsurance liabilities Unearned premiums Outstanding claims Life reinsurance provision Other		9 015 111 791 414 298 15 573 183 867
Share capital Other components of equity Retained earnings Total EQUITY Reinsurance liabilities Unearned premiums Outstanding claims Life reinsurance provision		9 015 111 791 414 298 15 573 183 867 130 688
Share capital  Other components of equity  Retained earnings  Total EQUITY  Reinsurance liabilities  Unearned premiums  Outstanding claims  Life reinsurance provision  Other  Other Idabilities evidenced by paper		9 015 111 791 414 298 15 573 183 867 130 688 84 170
Share capital Other components of equity Retained earnings Total EQUITY Reinsurance liabilities Unearned premiums Outstanding claims Life reinsurance provision Other Other liabilities evidenced by paper Liabilities		9 015 111 791 414 298 15 573 183 867 130 688 84 170
Share capital Other components of equity Retained earnings Total EQUITY Reinsurance liabilities Unearned premiums Outstanding claims Life reinsurance provision Other Other Iiabilities evidenced by paper Liabilities Deferred tax liabilities Current tax liabilities		9 015 111 791 414 298 15 573 183 867 130 688 84 170 171 40 841 48
Share capital Other components of equity Retained earnings Total EQUITY Reinsurance liabilities Unearned premiums Outstanding claims Life reinsurance provision Other Other Iiabilities evidenced by paper Liabilities Deferred tax liabilities		9 015 111 791 414 298 15 573 183 867 130 688 84 170 171 40 841 48
Shareholders' equity  Share capital  Other components of equity  Retained earnings  Total EQUITY  Reinsurance liabilities  Unearned premiums  Outstanding claims  Life reinsurance provision  Other  Other Iiabilities evidenced by paper  Liabilities  Deferred tax liabilities  Current tax liabilities		101 958 818 818 9 015 111 791 414 298 15 573 183 867 130 688 84 170 171 40 841 48 440 245

## NON-CONSOLIDATED INCOME STATEMENT AS AT 30TH SEPTEMBER 2010

Income Statement	Notes	2010
in EUR '000		
Premiums		
Premiums written – Gross		195 821
Premiums written – Ceded  Premiums written - Retention		70 065
Premiums written - Retention		
Change due to provision for premiums – Gross		-1 135
Change due to provision for premiums – Gross Change due to provision for premiums – Ceded		1 161
Net earned premiums		128 052
Investment Result		
Investment and interest income		0.603
Investment and interest expenses		121
Total investment result		9 571
Other income		8
Claims and insurance benefits		
Expenses for claims and insurance benefits – Gross		93 104
Expenses for claims and insurance benefits – Ceded		30 351
Expenses for claims and insurance benefits – Ceded  Claims and insurance benefits – retention		
Change in claims and other reinsurance liabilities – Gross		112 949
Claims and insurance benefits – retention  Change in claims and other reinsurance liabilities – Gross  Change in claims and other reinsurance liabilities – Ceded		80 306
Total expenses for claims and insurance benefits		95 397
Acquisition expenses		
Commission expenses		3/1 3/13
Other acquisition expenses		251
Other acquisition expenses Change in deferred acquisition expenses		-1 619
Commission income from retrocessionaries		4 930
Total acquisition expenses		28 046
Other operating expenses		1 224
Other expenses		183
Profit before taxes		12 782
Tax expense		1 413
Profit for the period		11 369