

INFORMATION ON REINSURANCE UNDER § 82, PARAGRAPH 7 OF ACT NO. 277/2009 COLL. ON INSURANCE (INSURANCE CORPORATIONS) IN COMPLIANCE WITH § 29 TO 31 OF DECREE OF CZECH NATIONAL BANK NO. 434/2009 COLL., IMPLEMENTING SOME PROVISIONS OF THE LAW ON INSURANCE (DECREE).

Status to date: 31. December 2015 (Decisive day)

Basic data about the reinsurance company

Business Name:	VIG RE zajišťovna, a.s.
Legal form:	Joint-stock company
Address:	Templová 747/5, Praha 1, PSČ 110 01
Identification number:	28445589
Date of incorporation:	18 August 2008
Last date of registration of changes in the commercial register (including purpose):	Commercial Corporation has complied with the law as a whole, the procedure pursuant to § 777 para. 5 Act no. 90/2012 Coll., on commercial companies and cooperatives - registered on 28. 4. 2015
The amount of capital registered in the Commercial Register:	2 500 000 000,- CZK
The amount of paid-up capital:	100 %
Type, form, and the number of issued shares:	25 000 ordinary shares in dematerialized form with a nominal value of 100 000, - CZK

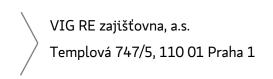
Data on members of the Supervisory Board

<u>Dkfm. Karl Fink</u> - Chairman of the Supervisory Board

Between 1979 and 1987 he was a Chairman of the Management Board of Interrisk – Internationale Versicherungs Aktiengesellschaft. In 1987 he became a member of the Management Board of Wiener Städtische Allgemeine Versicherungs AG and in July 2004 Deputy Managing Director. In October 2007 he was appointed as a Managing Director of Wiener Städtische Versicherung AG, Vienna Insurance Group and later, in 2009, he became member of the Management Board of Wiener Städtische Versicherung AG, Vienna Insurance Group.

Date of function: 15 August, 2013 Date of membership: 1 July 2013 The total amount of loans: 0 The total amount of guarantees: 0





Dr. Peter Hagen - Vice-Chairman of the Supervisory Board

Dr. Peter Hagen joined Wiener Städtische Versicherung AG, Vienna Insurance Group in 1989 and was elected to the Management Board effective from July 1st, 2004. Between January 1998 and December 2002, he headed the International Division & the Reinsurance Department and at the same time being the Board Member in Vienna Insurance Group's Czech and Slovak subsidiaries. From November 2007 until December 2009, Dr. Peter Hagen was also Deputy General Manager and Member of the Managing Board of Kooperativa pojišt'ovna, a.s., Vienna Insurance Group in the Czech Republic. Since 2008 he was Chairman of the board of VIG RE zajišťovna, a.s. In October 2009, Dr. Hagen was appointed as a "Deputy General Manager" of Vienna Insurance Group and later, in 2012 he became Chairman of the board of Directors in VIENNA INSURANCE GROUP AG Wiener Versicherung Gruppe.

Date of function: 15 August, 2013 Date of membership: 1 July 2013 The total amount of loans: 0 The total amount of guarantees: 0

Mag. Peter Höfinger - Member of the Supervisory Board

In 2007, Mag. Peter Höfinger was appointed as a member of the Management Board of Wiener Städtische Versicherung AG, Vienna Insurance Group. Before that, he was Member of the Managing Board of Donau Versicherung AG, Vienna Insurance Group.

Date of function: 18 August 2014 The total amount of loans: 0 The total amount of guarantees: 0

Ing. Vladimír Mráz - Member of the Supervisory Board

Date of function: 28 March 2013 The total amount of loans: 0 The total amount of guarantees: 0

<u>Dr. Wolfgang Eilers</u> - Member of the Supervisory Board

Dr. Wolfgang Eilers was since 1990 a Member of the Board of Management of Hamburger Internationale Rückversicherung AG (HIR) and since 2004 he became a Chairman of the Board. By today, he is a Chief Executive officer of Chiltington Internationale Group and Director of some subsidiaries. He is also a member of the Supervisory Board of agens Consulting GmbH Co. KGaA and agent Management GmbH, Ellerau, President of the Conseil d'Administration of Pavant International Re, Paris, and a Chairman of the Supervisory Board of Komrowski Group, Hamburg.

Date of function: 18 August 2014 The total amount of loans: 0 The total amount of guarantees: 0

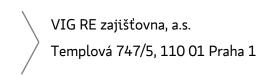
Mag. Roland Gröll - Member of the Supervisory Board

Education: College of Business Administration Areas of responsibility: Finance and Accounting

he joined the Vienna Insurance Group in 1994 and is currently head of finance and accounting.

Date of function: 27 April 2011 The total amount of loans: 0 The total amount of guarantees: 0





Ing. Juraj Lelkes - Member of the Supervisory Board

Ing. Lelkes is a Chairman of the Board of Directors and CEO in Kooperativa poisťovňa, a.s. Vienna Insurance Group, in the Slovak Republic. He has served in leadership positions since its inception in 1990. During his many years of work, he held key management positions in the field of economy and trade. In 1998 he became a member of the Board of Directors and since May 2003 became a Chairman and Chief Executive Officer in Kooperativa poisťovňa, a.s. Vienna Insurance Group.

Date of function: 18 August 2014 The total amount of loans: 0 The total amount of guarantees: 0

Data on members of the Board of Directors

Dkfm. Johannes Martin Hartmann - Chairman of the Board

Dkfm. Johannes Martin Hartmann worked since 2001 in various areas within Swiss Re. Since 2004 he was responsible for the Polish market, since 2009 he controlled the areas of life and non-life insurance in Poland, Hungary, Romania and Bulgaria. Since 2011, as a Head of Market Underwriting CEE he was responsible for the underwriting of non-life insurance and Account Management on all markets of Central and Eastern Europe.

Date of function: 1 July 2013

Date of membership: 1 October 2012

The total amount of loans: 0
The total amount of guarantees: 0

Mag. Dušan Bogdanović - Member of the Board

Since 2001, Mag. Bogdanović worked as an IT manager in insurance company Osiguranje Europe in Belgrade. In 2002, he joined the Wiener Städtische Versicherung AG, Vienna Insurance Group as a member of the founding team Wiener Städtische Osiguranje a.d.o., in which he worked in Belgrade until 2007. Mag. Bogdanović was also a representative of Vienna Insurance Group in Russia, deputy of the CEO and a member of the Board of Directors in insurance company MSK-Life in Moscow.

Date of function: 1 September 2011

The total amount of loans: 0 The total amount of guarantees: 0

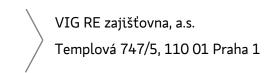
Mag. Claudia Stránský - Member of the Board

Mag. Stránský cooperated with insurance company Wiener Städtische Versicherung AG, Vienna Insurance Group since 1986. Since 1998, she worked as a country manager in the same insurance company and in 2007 she became an Advisor to the Board of Kooperativa, pojišťovna, a.s., Vienna Insurance Group.

Date of function: 1 September 2011

The total amount of loans: 0
The total amount of guarantees: 0



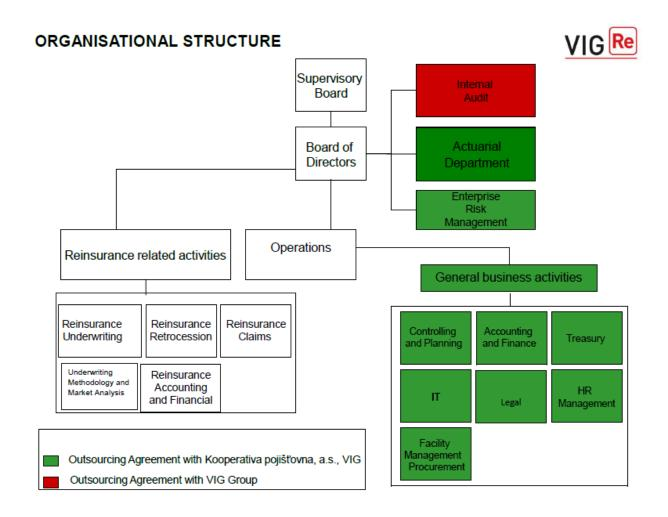


Organizational structure of the reinsurance

The Company has not established any branch office.

As of the reporting date the number of employees is 38.

The Company secures the majority of its activities beyond the performance of the major reinsurance activity in the form of outsourcing, securing the non reinsurance-related back office by using resources from VIG.





Information on Shareholders of the Company

Business Name	Legal form	Address	Share capital	Share of voting rights
VIENNA INSURANCE GROUP AG Wiener Versicherung Gruppe	joint-stock company	Schottenring 30 1010 Wien	70 %	70%
Donau Versicherung AG Vienna Insurance Group	joint-stock company	Schottenring 15 1010 Wien	10 %	10%
Kooperativa pojišťovna, a.s., Vienna Insurance Group	joint-stock company	Pobřežní 665/21 186 00 Praha 8	10 %	10%
Kooperativa poisťovňa, a.s. Vienna Insurance Group	joint-stock company	Štefanovičova 4, 816 23 Bratislava	10%	10%

Up to the above stated date, the Company does not have any liabilities or receivables to the shareholders. The Company also up to that date has no assets in securities issued by shareholders and no obligations of these securities. The Company did not issue any guarantee for the shareholders and did not accept any guarantees from the shareholders.

Details of group structure

Persons forming the holding

1. Controlled Entity

VIG RE zajišťovna, a.s.

located at Templová 747/5, 110 01 Praha 1

IR: 28445589, registered in the Commercial Register kept by Municipal Court in Prague, section B, insert 14560

The Czech National Bank granted VIG RE zajišťovna, a.s. a license to carry out reinsurance activities, valid from 8 August 2008. This made VIG RE zajišťovna, a.s. the first reinsurance company with a Czech license and in the beginning of September 2008 the Company commenced its business activities in Prague.

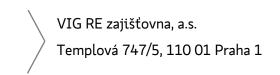
VIG Re focuses on reinsurance activities on the CEE market, provides services in property and casualty, life and health, and also offers facultative reinsurance

Scope of business is specified in the company's Articles of Association and Trade Register.

2. Controlling Person

VIENNA INSURANCE GROUP AG Wiener Versicherung Gruppe located at Schottenring 30, Wien 1010, Republik Österreich, registered in the Commercial Register kept by the Commercial Court Vienna, FN Section, File 75 687 F.





VIENNA INSURANCE GROUP AG Wiener Versicherung Gruppe is a joint stock company, which runs the insurance business. Vienna Insurance Group owns shares of VIG RE zajišťovna, a.s., the total nominal value is 70% of the capital and represents 70% of the voting rights.

3. Related Entities

List of subsidiaries of the VIENNA INSURANCE GROUP AG Wiener Versicherung Gruppe and VIG RE zajišťovna, a.s., according to the share capital are set out in the Report on Related Parties which is published in the Annual Report of VIG RE zajišťovna a.s.

Ownership Structure of VIG RE zajišťovna, a.s.:

Company	Country of origin	Capital share	Share of voting rights
VIG RE zajišťovna, a.s.	Czech Republic	Mother company	Mother company
*Wiener Re Akcionarsko Društvo za Reosiguranje	Serbia	99.3%	99.3%

^{*}As of December 31, 2015, VIG RE zajišťovna, a.s. has a receivable to Wiener Re of € 536,844.00

Information on the activities of Reinsurance Company

▶ Reinsurance activity under § 7 paragraph 3 of Act No. 363/1999 Coll. Insurance and amending certain related Acts, as amended (the Insurance Act), within all branches of life insurance listed in Appendix 1 of the Insurance, Part A and all non-life insurance listed in Schedule 1 of the Insurance Act, Part B.

Activities related to reinsurance activities under § 7 paragraph 3 of the Law on Insurance in conjunction with § 3, paragraph 4 and § 2, paragraph 1. h) of the Insurance Act:

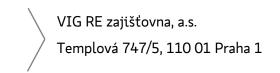
- investigation of reinsurance events;
- mediation activities undertaken in connection with reinsurance activities;
- consulting services related to reinsurance;
- educational activities for reinsurance intermediaries and independent assessors of reinsurance events.

Reinsurance activities referred to the decisive date are of actual exercise. Performance of these activities was not limited or suspended by the Czech National Bank.

Balance Sheet: The report is Annex 1 of this document.

Profit and Loss Account: The report is Annex 2 of this document.





Reinsurance ratios as at 31 December 2015

* In mil. EUR

Return on average assets (ROAA)	100% * Profit or loss for the period / Total Assets			2,8%
Return on average equity (ROAE)	100% * Profit or loss for the period / Equity		14,4%	
Combined ratio in non-life insurance	100% * (cost of claims, including changes in reserves for claims, net of reinsurance + Net operating expenses) / earned premiums, net of reinsurance			95,6%
Solvency*		NonLife	Life	Total
Available solvency margin				133,67
Required solvency margin		35,57	19,38	54,95
Guarantee fund		4,33	4,33	8,66
The ratio of the actual and required solvency margin				243%
The ratio of the GF and the sum of items according to § 18				6%

The adjusted solvency margin (+ calculation)	
Related reinsurance	Wiener RE
The available solvency margin of reinsurance holding	133,67
Proportional share of the insurance holding company in the capital of a related reinsurance Available solvency margin of related reinsurance	1 6,62
The book value of the share of a related reinsurance	6,72
Required solvency margin for reinsurance holding Required solvency margin for a related reinsurance	54,95 3,59
The adjusted solvency margin	81,78

Real and nominal (notional) value of the derivatives as derivatives collectively agreed to the provision and agreed collectively as derivatives for trading or speculation:

EUR	Fair value	Nominal value
Derivatives agreed to ensure	0	0
Negotiated derivatives for trading or speculation	0	0



Attachments:

Annex 1 – BALANCE SHEET

Annex 2 – INCOME STATEMENT

In Prague on 20 April 2016

ASSETS Notes	31.12.2015
in EUR '000	
Intangible assets	1 112
Property, plant and equipment	72
Investment in subsidiary	6 722
Financial investments	438 557
Financial assets held to maturity	137 228
Financial assets available for sale	161 812
Loans	1 211
Deposits due from cedants	138 306
Receivables	47 991
Ceded share of reinsurance liabilities	206 815
Current tax assets	275
Other assets	434
Deferred acquisition costs	4 168
Cash and cash equivalents	2 531
Total ASSETS	708 677
Total ASSETS	708 677
EQUITY AND LIABILITIES	708 677
EQUITY AND LIABILITIES	708 677
EQUITY AND LIABILITIES Shareholders' equity Share capital	
EQUITY AND LIABILITIES Shareholders' equity Share capital Other components of equity	101 958
EQUITY AND LIABILITIES Shareholders' equity Share capital	101 958 2 310
EQUITY AND LIABILITIES Shareholders' equity Share capital Other components of equity Retained earnings	101 958 2 310 30 517
EQUITY AND LIABILITIES Shareholders' equity Share capital Other components of equity Retained earnings Total EQUITY	101 958 2 310 30 517 134 788
EQUITY AND LIABILITIES Shareholders' equity Share capital Other components of equity Retained earnings Total EQUITY	101 95i 2 310 30 51' 134 78: 501 22:
EQUITY AND LIABILITIES Shareholders' equity Share capital Other components of equity Retained earnings Total EQUITY Reinsurance liabilities	101 958 2 310 30 511 134 788 501 228
EQUITY AND LIABILITIES Shareholders' equity Share capital Other components of equity Retained earnings Total EQUITY Reinsurance liabilities Unearned premiums Outstanding claims	101 95i 2 31i 30 51' 134 78i 501 22i 18 02i
EQUITY AND LIABILITIES Shareholders' equity Share capital Other components of equity Retained earnings Total EQUITY Reinsurance liabilities Unearned premiums Outstanding claims	101 958 2 310 30 511 134 788 501 228 18 020 352 438
EQUITY AND LIABILITIES Shareholders' equity Share capital Other components of equity Retained earnings Total EQUITY Reinsurance liabilities Unearned premiums Outstanding claims Life reinsurance provision Other	101 958 2 310 30 517 134 788 501 228 18 020 352 438
EQUITY AND LIABILITIES Shareholders' equity Share capital Other components of equity Retained earnings Total EQUITY Reinsurance liabilities Unearned premiums Outstanding claims Life reinsurance provision Other Liabilities	101 958 2 310 30 517 134 788 501 228 18 020 352 438
EQUITY AND LIABILITIES Shareholders' equity Share capital Other components of equity Retained earnings Total EQUITY Reinsurance liabilities Unearned premiums Outstanding claims Life reinsurance provision Other Liabilities Deferred tax liabilities Current tax liabilities	101 958 2 310 30 517 134 788 501 228 18 020 352 438
EQUITY AND LIABILITIES Shareholders' equity Share capital Other components of equity Retained earnings Total EQUITY Reinsurance liabilities Unearned premiums Outstanding claims Life reinsurance provision	708 677 101 958 2 310 30 517 134 785 501 225 18 020 18 020 71 593

Income Statement	Notes	2015
in EUR '000		
Premiums		
Promiumo writton Cross		357 748
Premiums written – Gloss Premiums written – Ceded		150 728
Dramitima unittan Datantian		
Change due to provision for premiums – Gross		199
Change due to provision for premiums – Gross Change due to provision for premiums – Ceded		-932
Net earned premiums		205 889
Investment Result		
Investment and interest income		17 211
Investment and interest expenses		552
Total investment result		16 659
Other income		12
Claims and insurance benefits		
Expenses for claims and insurance benefits – Gross		184 566
Expenses for claims and insurance benefits – Ceded		55 133
Claims and insurance benefits – retention		
Change in claims and other reinsurance liabilities – Gross		55 233
Claims and insurance benefits – retention Change in claims and other reinsurance liabilities – Gross Change in claims and other reinsurance liabilities – Ceded		41 815
Total expenses for claims and insurance benefits		142 043
Acquisition expenses		
Commission expenses		
Other acquisition expenses Change in deferred acquisition expenses		939
Change in deterred acquisition expenses		854
Commission income from retrocessionaries Total acquisition expenses		17 446 53 37 9
Other operating expenses		3 419
Other expenses		60
Profit before taxes		22 312
Tax expense		3 400
Profit for the period		18 912