

INFORMATION ON REINSURANCE UNDER § 82, PARAGRAPH 7 OF ACT NO. 277/2009 COLL. ON INSURANCE (INSURANCE CORPORATIONS) IN COMPLIANCE WITH § 29 TO 31 OF DECREE OF CZECH NATIONAL BANK NO. 434/2009 COLL., IMPLEMENTING SOME PROVISIONS OF THE LAW ON INSURANCE (DECREE).

Status to date: 31. 03. 2011 (Decisive day)

Basic data about the reinsurance company

Business Name:	VIG RE zajišťovna, a.s.
Legal form:	Joint-stock company
Address:	Praha 1, Klimentská 1216/46, PSČ 110 02
Identification number:	28445589
Date of incorporation:	18 th August 2008
Last date of registration of changes in the commercial register (including purpose):	8 th December, 2009 (change in function of Mag. Peter Höfinger and Dkfm. Karl Fink in the Supervisory Board)
The amount of capital registered in the Commercial Register:	2 500 000 000,- CZK
The amount of paid-up capital:	100 %
Type, form, and the number of issued shares:	25 000 ordinary shares in dematerialized form with a nominal value of 100 000, - CZK

Data on members of the Supervisory Board

<u>Dkfm. Karl Fink</u> - Chairman of the Supervisory Board

Between 1979 and 1987 he was a Chairman of the Management Board of Interrisk – Internationale Versicherungs Aktiengesellschaft. In 1987 he became a member of the Management Board of Wiener Städtische Allgemeine Versicherungs AG and in July 2004 Deputy Managing Director. In October 2007 he was appointed as a Managing Director of Wiener Städtische Versicherung AG, Vienna Insurance Group. Dkmf. Karl Fink's active career as a member of the Management Board of Wiener Städtische Versicherung AG, Vienna Insurance Group came to an end on 30th September, 2009.

Date of function: 18th August, 2009 The total amount of loans: 0 The total amount of guarantees: 0



Mag. Peter Höfinger - Vice-Chairman of the Supervisory Board

In 2007, Mag. Peter Höfinger was appointed as a member of the Management Board of Wiener Städtische Versicherung AG, Vienna Insurance Group. Before that, he was Member of the Managing Board of Donau Versicherung AG, Vienna Insurance Group.

Date of function: 18th August, 2009

The total amount of loans: 0
The total amount of guarantees: 0

Dr. Franz Kosyna - Member of the Supervisory Board

Dr. Kosyna joined Wiener Städtische Versicherung AG, Vienna Insurance Group in 1983. He is also a member of the Supervisory Board of Česká podnikatelská pojišťovna, a.s., Vienna Insurance Group, and Chairman and CEO of Donau Versicherung AG, Vienna Insurance Group and from 1st October, 2009 he is a representative member of the Board in Wiener Städtische Versicherung AG, Vienna Insurance Group.

Date of function: 18th August, 2009

The total amount of loans: 0
The total amount of guarantees: 0

Ing. Juraj Lelkes - Member of the Supervisory Board

Ing. Lelkeš is a Chairman of the Board and CEO in Kooperativa poisťovňa, a.s. Vienna Insurance Group, in the Slovak Republic. He has served in leadership positions since its inception in 1990. During his many years of work, he held key management positions in the field of economy and trade. In 1998 he became a member of the Board and since May 2003 became a Chairman and Chief Executive Officer in Kooperativa poisťovňa, a.s. Vienna Insurance Group.

Date of function: 18th August, 2009

The total amount of loans: 0
The total amount of guarantees: 0

<u>Dr. Wolfgang Eilers</u> - Member of the Supervisory Board

Dr. Wolfgang Eilers was since 1990 a Member of the Board of Management of Hamburger Internationale Rückversicherung AG (HIR) and since 2004 he became a Chairman of the Board. By today, he is a Chief Executive officer of Chiltington Internationale Group and Director of some subsidiaries. He is also a member of the Supervisory Board of agens Consulting GmbH Co. KGaA and agent Management GmbH, Ellerau, President of the Conseil d'Administration of Pavant International Re, Paris, and a Chairman of the Supervisory Board of Komrowski Group, Hamburg.

Date of function: 18th August, 2009 The total amount of loans: 0

The total amount of guarantees: 0

Dr. Rudolf Ertl - Member of the Supervisory Board

Dr. Rudolf Ertl has been a member of the Board of Wiener Städtische Versicherung AG, Vienna Insurance Group since 2001. He joined the company in 1972. Since 1990, he is a member of the Supervisory Board of Donau Versicherung AG, Vienna Insurance Group. In 1999 he was appointed to the extended Executive Committee of the Wiener Städtische Versicherung AG, Vienna Insurance Group. Dr. Rudolf Ertl is also a chairman of the supervisory board of Wiener Städtische Osiguranje a.d.o. in Belgrade, TU Compensa S.A., Vienna Insurance Group (life and non-life), VIG Polska ps. Z.o.o., and Vice Chairman of the Companies TU InterRisk S.A. Vienna Insurance Group and Wüstenrot Versicherung.

Date of function: 18th August, 2009

The total amount of loans: 0
The total amount of guarantees: 0



Data on members of the Board of Directors

<u>Dr. Peter Hagen</u> – Chairman of the Board

Dr. Peter Hagen joined Wiener Städtische Versicherung AG, Vienna Insurance Group in 1989 and was elected to the Management Board effective from July 1st, 2004. Between January 1998 and December 2002, he headed the International Division & the Reinsurance Department and at the same time being the Board Member in Vienna Insurance Group's Czech and Slovak subsidiaries. From November 2007 until December 2009, Dr. Peter Hagen was also Deputy General Manager and Member of the Managing Board of Kooperativa pojišt'ovna, a.s., Vienna Insurance Group in the Czech Republic. Since 2008 he is General Manager of VIG RE zajišťovna, a.s. In October 2009, Dr. Hagen was appointed as a "Deputy General Manager" of Vienna Insurance Group.

Date of function: 18th August, 2009

The total amount of loans: 0
The total amount of guarantees: 0

Mag. Dušan Bogdanović – Member of the Board

Since 2001, Mag. Bogdanović worked as an IT manager in insurance company Osiguranje Europe in Belgrade. In 2002, he joined the Wiener Städtische Versicherung AG, Vienna Insurance Group as a member of the founding team Wiener Städtische Osiguranje a.d.o., in which he worked in Belgrade until 2007. Mag. Bogdanović was also a representative of Vienna Insurance Group in Russia, deputy of the CEO and a member of the Board in insurance company MSK-Life in Moscow.

Date of function: 1st October, 2009 The total amount of loans: 0 The total amount of guarantees: 0

Mag. Claudia Stránský - Member of the Board

Mag. Stránský cooperated with insurance company Wiener Städtische Versicherung AG, Vienna Insurance Group since 1986. Since 1998, she worked as a country manager in the same insurance company and in 2007 she became an Advisor to the Board of Kooperativa, pojišťovna, a.s., Vienna Insurance Group. Mag. Stránský is also a member of the Supervisory Board of Kniazha z.a.t., VIG, Ukraine.

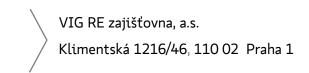
Date of function: 6th October, 2008 The total amount of loans: 0 The total amount of guarantees: 0

Dipl. Vw. Denis Pehar - Member of the Board

In 2003-2006 Mr. Pehar worked for Swiss Re Germany AG in Munich and since 2006 was employed at Mapfre Re Compania de Reaseguro SA in branch office in Munich as the Underwriter for Germany and Austria.

Date of function: 1st January, 2009 The total amount of loans: 0 The total amount of guarantees: 0





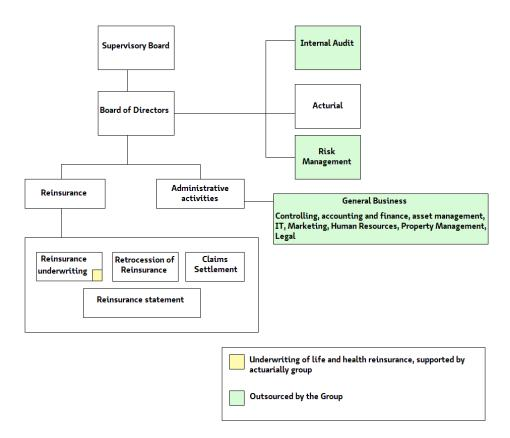
Organizational structure of the reinsurance

Reinsurance has not established any branch.

Up to the above date is the number of employees 12.

In order to optimize operating costs within the company, VIG provides most of the activities outside of the main course of business through outsourcing (i.e. the exclusion of activities) by other companies of the VIG Group.

Organizational structure of the reinsurance:





Information on Shareholders of Reinsurance

Business Name	Legal form	Address	Share capital	Share of voting rights
VIENNA INSURANCE GROUP AG Wiener Versicherung Gruppe	joint-stock company	Schottenring 30 1010 Wien	70 %	70%
Donau Versicherung AG Vienna Insurance Group	joint-stock company	Schottenring 15 1010 Wien	10 %	10%
Kooperativa pojišťovna, a.s., Vienna Insurance Group	joint-stock company	Templová 747, 110 01 Praha 1	10 %	10%
Kooperativa poisťovňa, a.s. Vienna Insurance Group	joint-stock company	Štefanovičova 4, 816 23 Bratislava	10%	10%

Up to the above stated date, Reinsurance Company does not have any liabilities or receivables to the shareholders. Reinsurance Company also up to that date has no assets in securities issued by shareholders and no obligations of these securities. Reinsurance Company did not issue any guarantee for the shareholders and did not accept any guarantees from the shareholders.

Details of group structure

Persons forming the holding

1. Controlled Entity

VIG RE zajišťovna, a.s.

located at Prague 1, Klimentská 1216-1246, Postal Code 110 02

IR: 28445589, registered in the Commercial Register kept by Municipal Court in Prague, section B, insert 14560

VIG RE focuses on reinsurance activities in VIG Group. Furthermore, it begins to develop the activities outside the Group. VIG RE provides as well facultative reinsurance of property and technical risks for the insurers of VIG Group.

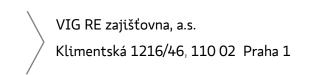
The main markets where the company operates as a reinsurer are now mainly the Czech Republic, Slovak Republic, Austria and Germany, but also other countries of Central and Eastern Europe.

Scope of business is specified in the company's Articles of Association and Trade Register.

2. Controlling Person

VIENNA INSURANCE GROUP AG **Wiener Versicherung Gruppe** located at Schottenring 30, Wien 1010, Republik Österreich, registered in the Commercial Register kept by the Commercial Court Vienna, FN Section, File 75 687 F.





VIENNA INSURANCE GROUP AG **Wiener Versicherung Gruppe** is a joint stock company, which runs the insurance business. Vienna Insurance Group owns shares of VIG RE zajišťovna, a.s., the total nominal value is 70% of the capital and represents 70% of the voting rights.

3. Related Entities

List of subsidiaries of the VIENNA INSURANCE GROUP AG **Wiener Versicherung Gruppe** and VIG RE zajišťovna, a.s., according to the share capital are set out in the Annual Report of VIG RE zajišťovna a.s.

For a complete list, click: here

Ownership Structure of VIG RE zajišťovna, a.s.:

Company	Country of origin	Capital share	Share of voting rights
VIG RE zajišťovna, a.s. *MuVi Re S.A.	Czech Republic Luxemburg	Mother company 100.00%	Mother company 100.00%
**Wiener Re Akcionarsko Društvo za Reosiguranje	Srbsko	99,2%	99,2%

^{*} As at March 31, 2011 VIG RE zajišťovna, a.s. has a obligation to MuVi Re of € 67 090.

Information on the activities of Reinsurance Company

▶ Reinsurance activity under § 7 paragraph 3 of Act No. 363/1999 Coll. Insurance and amending certain related Acts, as amended (the Insurance Act), within all branches of life insurance listed in Appendix 1 of the Insurance, Part A and all non-life insurance listed in Schedule 1 of the Insurance Act, Part B.

Activities related to reinsurance activities under § 7 paragraph 3 of the Law on Insurance in conjunction with § 3, paragraph 4 and § 2, paragraph 1. h) of the Insurance Act:

- investigation of reinsurance events;
- mediation activities undertaken in connection with reinsurance activities;
- consulting services related to reinsurance;
- educational activities for reinsurance intermediaries and independent assessors of reinsurance events.

Reinsurance activities referred to the decisive date are of actual exercise. Performance of these activities was not limited or suspended by the Czech National Bank.

^{**} As at March 31, 2011 VIG RE zajišťovna, a.s. has a receivable to Wiener Re of € 124 006.



Balance Sheet: The report is Annex 1 of this document.

Profit and Loss Account: The report is Annex 2 of this document.

Reinsurance ratios as at 31st March 2011

Return on average assets (ROAA)	100% * Profit or loss for the period / Total Assets	3,1%
Return on average equity (ROAE)	100% * Profit or loss for the period / Equity	15,2%
Combined ratio in non-life insurance	100% * (cost of claims, including changes in reserves for claims, net of reinsurance + Net operating expenses) / earned premiums, net of reinsurance	91,5%

Solvency*	Life	NonLife	Total
Available solvency margin			104,21
Required solvency margin	4,39	20,74	25,13
Guarantee fund	4,79	4,79	9,58
The ratio of the actual and required solvency margin			415%
The ratio of the GF and the sum of items according to § 18			9%

The adjusted solvency margin (+ calculation)	
Related reinsurance 1	MuVi Re, S.A.
Related reinsurance 2	Wiener RE
The available solvency margin of reinsurance holding	114,43
Proportional share of the insurance holding company in the capital of a	
related reinsurance 1	1
Proportional share of the insurance holding company in the capital of a	
related reinsurance 2	1
Available solvency margin of related reinsurance 1	4,00
Available solvency margin of related reinsurance 2	6,11
The book value of the share of a related reinsurance 1	4,00
The book value of the share of a related reinsurance 2	6,22
Required solvency margin for reinsurance holding	25,13
Required solvency margin for a related reinsurance 1	3,20
Required solvency margin for a related reinsurance 2	4,50
The adjusted solvency margin	81,52

^{*} In millions of EUR



Real and nominal (notional) value of the derivatives as derivatives collectively agreed to the provision and agreed collectively as derivatives for trading or speculation:

EUR	Fair value	Nominal value
Derivatives agreed to ensure	318.708,46	16.958.333,33
Negotiated derivatives for trading or speculation	0	0

Attachments:

Annex 1 - NON-CONSOLIDATED STATEMENT OF FINANCIAL POSITION

Annex 2 – NON-CONSOLIDATED INCOME STATEMENT

In Prague on 10th of May 2011

	31.3.2011
In EUR '000	
Intangible assets	1 54
Property, plant and equipment	129
Investment in subsidiary	10 22
Financial investments	454 34
Financial coasts hold to meturity	168 59
Financial assets held to maturity	100 39
Financial assets available for sale	43 49
Financial assets held for trading	31
Large Town describ	
Loans - Term deposits	14 13
Deposits due from cedants	227 81
Receivables	27 22
Onderlands of reinsurance Bakilliin	
Ceded share of reinsurance liabilities	87 09
Other assets	33
Deferred acquisition costs	2 75
Cash and cash equivalents	12
Total ASSETS	583 772
EQUITY AND LIABILITIES	
Shareholders' equity	101.95
Shareholders' equity Share capital	101 95
Shareholders' equity Share capital	101 95
Shareholders' equity Share capital Other components of equity	101 95
Shareholders' equity Share capital Other components of equity Retained earnings	101 95 61 17 19
Shareholders' equity Share capital Other components of equity Retained earnings	101 95 61 17 19
Shareholders' equity Share capital Other components of equity Retained earnings Total EQUITY	101 95 61 17 19 119 75
Shareholders' equity Share capital Other components of equity Retained earnings Total EQUITY	101 95 61 17 19 119 75 403 14
Shareholders' equity Share capital Other components of equity Retained earnings Total EQUITY Reinsurance liabilities Unearned premiums	101 95 61 17 19 119 75 403 14
Shareholders' equity Share capital Other components of equity Retained earnings Total EQUITY Reinsurance liabilities Unearned premiums	101 95 61 17 19 119 75 403 14
Shareholders' equity Share capital Other components of equity Retained earnings Total EQUITY Reinsurance liabilities Unearned premiums Outstanding claims	101 95 61 17 19 119 75 403 14 18 58
Share holders' equity Share capital Other components of equity Retained earnings Total EQUITY Reinsurance liabilities Unearned premiums Outstanding claims Life reinsurance provision	101 95 61 17 19 119 75 403 14 18 58 170 28
Share capital Other components of equity Retained earnings Total EQUITY Reinsurance liabilities Unearned premiums Outstanding claims Life reinsurance provision Other	101 95 61 17 19 119 75 403 14 18 58 170 28 127 35
Share capital Other components of equity Retained earnings Total EQUITY Reinsurance liabilities Unearned premiums Outstanding claims Life reinsurance provision Other	101 95 61 17 19 119 75 403 14 18 58 170 28 127 35
Other components of equity Retained earnings Total EQUITY Reinsurance liabilities Unearned premiums Outstanding claims Life reinsurance provision Other	101 95 61 17 19 119 75 403 14 18 58 170 28 127 35 86 92
Share capital Other components of equity Retained earnings Total EQUITY Reinsurance liabilities Unearned premiums Outstanding claims Life reinsurance provision Other Other Iiabilities evidenced by paper Liabilities	101 95 61 17 19 119 75 403 14 18 58 170 28 127 35 86 92
Share capital Other components of equity Retained earnings Total EQUITY Reinsurance liabilities Unearned premiums Outstanding claims Life reinsurance provision Other Other Iabilities evidenced by paper Liabilities Deferred tax liabilities	101 95 61 17 19 119 75 403 14 18 58 170 28 127 35 86 92
Share capital Other components of equity Retained earnings Total EQUITY Reinsurance liabilities Unearned premiums Outstanding claims Life reinsurance provision Other	101 95 61 17 19 119 75 403 14 18 58 170 28 127 35 86 92
Share capital Other components of equity Retained earnings Total EQUITY Reinsurance liabilities Unearned premiums Outstanding claims Life reinsurance provision Other Other Iiabilities evidenced by paper Liabilities Deferred tax liabilities Current tax liabilities	101 95 61 17 19 119 75 403 14 18 58 170 28 127 35 86 92 17 59 09

NON-CONSOLIDATED INCOME STATEMENT March 31, 2011

Income Statement No.	tes 31.3.2011
in EUR '000	
D	
Premiums Premiums written – Gross	74 216
Premiums written – Ceded Premiums written - Retention	23 691
Premiums written - Retention	
Change due to provision for premiums – Gross	5 848
Premiums written - Retention Change due to provision for premiums – Gross Change due to provision for premiums – Ceded	272
Net earned premiums	44 948
Investment Result	
Investment and interest income	
Investment and interest expenses	39
Total investment result	3 759
Other income	C
Claims and insurance benefits	
Expenses for claims and insurance benefits – Gross	35 656
Expenses for claims and insurance benefits – Ceded	14 545
Claims and insurance benefits – retention	
Change in claims and other reinsurance liabilities – Gross	5 655
Change in claims and other reinsurance liabilities – Ceded	-2 888
Expenses for claims and insurance benefits – Gross Expenses for claims and insurance benefits – Ceded Claims and insurance benefits – retention Change in claims and other reinsurance liabilities – Gross Change in claims and other reinsurance liabilities – Ceded Total expenses for claims and insurance benefits	29 654
Acquisition expenses	
Commission expenses	14 374
Other acquisition expenses Change in deferred acquisition expenses	103
Change in deferred acquisition expenses	207
Commission income from retrocessionaries	1 151
Total acquisition expenses	13 533
Other operating expenses	379
Other expenses	132
Profit before taxes	5 008
Tax expense	1 034
Profit for the period	3 974